Optional

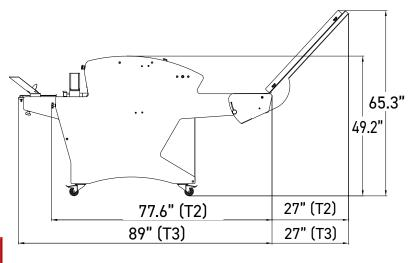


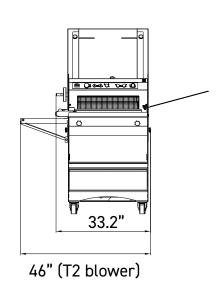
## FULL

- ✓ Continuous slicing of all types of bread
- ✓ High speed, thanks to motorized in-feed belts
- ✓ Robust
- ✓ Adjustable speed
- ✓ 5 years parts / 1 year labor warra...

Up to 1000 loaves an hour












Front control panel
Motorized adjustment of the upper
belt height (height of loaves).
Next to the front panel controls, a
timer accurately records your working
time.



Foldable bag blower Saves packaging time.

Full 520 T2

Full 520 T3



Rear loading belt Provides uniform continuous cutting, thanks to adjustable side guides.



Motorised outfeed belt
Fitted with adjustable guides to ensure that
the bread is held together after cutting.



Variable speed drive Allows the cutting speed to be adjusted to suit the type of bread.



**Loading ramp**Fitted with side guides, increases loading capacity.



Two crumb collectors 8,7 gallons capacity each.

	FULL 520 T2	FULL 520 T3
FEATURES		
Max. loaf dimensions in in (W x H)	22" x 6.3"	22" x 6.3"
Foldable bag blower	•	
Motorised outfeed belt		•
Motor power in kW	1.1	1.1
Type of motor	3ph/208V/60Hz/4.8A	3ph/208V/60Hz/4.8A
Net weight in lbs	805	849

## **CHOICES**

Slice thickness options	from 3/8th to 1 1/4"	from 3/8th to 1 1/4"
-------------------------	----------------------	----------------------

## **OPTIONS**

Loading ramp	•	•
Double fold down bag blowing table	•	
Special slice thickness (more than 5/8 ")	•	•